# 2024 TRS-Care Standard Plan Guide for Participants Without Medicare



**Eligibility and Enrollment** 1-888-237-6762 (TRS Health)

**Medical Coverage** 1-866-355-5999 (Blue Cross and Blue Shield of Texas)

**Prescription Drug Coverage** 1-855-778-1459 (Express Scripts)



## **TRS-Care Standard Plan Guide**

Get the most out of your health care benefits.

**Enroll** — Submit your *Initial Enrollment Application for Non-Medicare Eligible Retirees* during your Initial Enrollment Period, which is three consecutive months or 90 days after your retirement date.

**Understand your TRS-Care Standard plan** — Review your plan to learn how to make the most of your health benefits. Find more details and helpful resources at <a href="https://www.trs.texas.gov/Pages/healthcare">www.trs.texas.gov/Pages/healthcare</a> trs care.aspx.

**Know your out-of-pocket costs** — Understand what you pay and what your TRS-Care plan pays.

**Find an in-network doctor you trust** — Use the Blue Cross and Blue Shield of Texas (BCBSTX) Provider Finder® search tool to find a doctor who fits best with your lifestyle and budget. Go to <a href="https://www.bcbstx.com/trscarestandard/doctors-and-hospitals">https://www.bcbstx.com/trscarestandard/doctors-and-hospitals</a> to find in-network providers and make sure your doctor is in-network.

**Know which labs and diagnostic centers are in-network** — Talk to your doctor about using only in-network labs and facilities for your care.

Go to <u>www.bcbstx.com/trscarestandard/doctors-and-hospitals</u> to make sure your lab is in-network.

**Plan in case of a life-threatening event** — Locate the nearest in-network urgent care and emergency room in case the unexpected happens. Avoid freestanding emergency rooms (ERs) because costs can far exceed what you would pay for treatment at an in-network, hospital-based ER.

Schedule your annual wellness visit — Your annual wellness exam can help you prevent health issues or find chronic conditions early. If you talk about a health problem at your wellness visit, it's no longer just a checkup and you'll have to pay out-of-pocket for the visit.

**Switch to generic medications** — Talk to your doctor about switching your medications to generic brands to save you money on prescription drug costs. Ask your doctor and visit <a href="https://www.express-scripts.com/trscarestandard">www.express-scripts.com/trscarestandard</a> for details and a list of generic drugs.

**Stay informed** — Use this TRS-Care Standard Plan Guide and 2024 TRS-Care Standard Benefits Booklet (<a href="www.bcbstx.com/trscarestandard/coverage">www.bcbstx.com/trscarestandard/coverage</a>) to be a knowledgeable health care participant.

## What's New?

TRS-Care Standard deductibles will increase in 2024 to align with the IRS' adjusted guidelines. This change is to allow you to continue contributing to and using a health savings account. Please read the 2024 TRS-Care Plan Highlights to see the new deductibles. The deductible for TRS-Care Standard has not changed since 2018, when significant legislative changes took effect. Current deductibles will be too low for the plan to be compatible with a health savings account in 2024.

We're excited to announce that **dental and vision benefits for TRS retirees and their families are coming to TRS-Care in 2025!** The 88<sup>th</sup> Texas Legislature passed Senate Bill 1854, which allows TRS to offer **optional dental and vision care coverage** for TRS retirees. This

includes their dependents, surviving spouses and surviving dependent children. In the coming year, we'll communicate when TRS retirees may enroll. **Coverage starts Jan. 1, 2025.** Look for updates in our health care newsletter, *The Pulse.* Visit <a href="www.trs.texas.gov/Pages/subscribe.aspx">www.trs.texas.gov/Pages/subscribe.aspx</a> to subscribe.

**TRS-Care has a new pharmacy benefits manager (PBM)!** Express Scripts is the new PBM for TRS-Care Standard. The new contract will generate savings to help sustain health care benefits for retirees and their families. Express Scripts will administer pharmacy benefits starting Jan. 1, 2024. CVS Caremark will serve TRS-Care through Dec. 31, 2023.

## **Are You Turning 65 Soon?**

If you're a TRS-Care participant, when you turn 65 or become eligible for Medicare, you're eligible to enroll in TRS-Care Medicare. Likewise, if you're retiring past age 65, you're eligible to enroll.

TRS-Care Medicare is much different from what you may find on the private market. As a retired Texas public school employee, you're entitled to comprehensive benefits at competitive prices.

Look for the TRS-Care Medicare Advantage and TRS-Care Medicare Rx logos on materials you'll get in the mail. You can visit our Medicare Comparison Checklist at <a href="https://www.trs.texas.gov/Pages/healthcare-compare-trs-care-medicare.aspx">www.trs.texas.gov/Pages/healthcare-compare-trs-care-medicare.aspx</a> for key questions and considerations to discuss with your Medicare agent.

Visit <u>www.trs.texas.gov/Pages/healthcare\_turning\_65.aspx</u> to learn more.

# **About Your 2024 TRS-Care Standard Plan Guide**

This guide provides an overview of TRS-Care Standard eligibility requirements, the enrollment process, and program benefits for participants without Medicare.

Please see the 2024 <u>TRS-Care Standard Benefits Booklet</u> for a detailed description of your plan.


This guide applies to the 2024 plan year (Jan. 1–Dec. 31, 2024) and supersedes prior versions.

# **Table of Contents**

Understanding your TRS-Care Standard Plan Benefits	
Your Plan5	
The Basics 6	
How the Plan Works6	
Out-of-Pocket Costs7	
2024 Monthly Premiums8	
Using Your TRS-Care Standard Health Plan	
Choosing Your Doctor10	
Going to the Doctor11	
Getting Care When You're Sick or Injured12	
Lab, X-Ray or Other Diagnostic Tests13	
Staying in the Hospital13	
Filling a Prescription14	
How to Avoid Unexpected or Unnecessary Health Care Costs15	
Saving Money with a Health Savings Account16	
Eligibility and Enrollment	
Who Can Enroll in TRS-Care?18	
How to Enroll19	
When You May Enroll19	
When Does My Coverage Start? 20	
Special Enrollment Events21	
Other Enrollment Rules22	
Turning 65: A New Enrollment	
Opportunity23	
Glossary24	
Program Contacts25	

Legal Notices ......25

# **Understanding Your TRS-Care Standard Plan Benefits**



## **Your Plan**

## **About Your Plan**

TRS-Care premiums are the same in 2024 as they were in 2023. Rising health care costs continue to be a challenge across the country. Texas is no exception. Even with more financial support from the Texas Legislature, TRS-Care premiums and benefits may change from year to year to sustain the program for current and future retirees.

## **How 2024 TRS-Care Standard Works:**

## **Health Plan**

TRS-Care Standard covers you and any dependents not eligible for Medicare. The plan offers comprehensive health care coverage and access to significant discounts on medical services and prescription drugs when you use in-network providers.

### Plan Year

Your plan year is from Jan. 1-Dec. 31. Your deductibles and maximum out-of-pocket (MOOP) reset each year on Jan. 1.

### **Medical Benefits from BCBSTX**

Blue Cross and Blue Shield of Texas (BCBSTX) administers your medical benefits. You have the freedom to choose any doctor in BCBSTX's large network without a referral. You also have coverage for in-network preventive services such as cancer screenings, immunizations and annual wellness checkups at no added cost.

## **Pharmacy Benefits from Express Scripts**

Express Scripts administers your prescription drug benefits. Pick up your medications at your local neighborhood pharmacy or retail stores like CVS, Walgreens, HEB, Walmart and Costco.



## The Basics

This is your guide to making the most of your health care benefits. It gives the information you need to use your health plan and ensure you get the most value for your health care. Let's get started!

Your TRS-Care Standard plan protects you and your covered dependents from the high cost of health care. You have access to a nationwide network of quality providers and pharmacies.

## You can also expect:

- Freedom to choose any doctor in BCBSTX's nationwide network
- \$0 in-network preventive care such as cancer screenings, immunizations and annual wellness checkups

- Access to 24/7 care from anywhere through BCBSTX NurseLine and Personal Health Guides
- \$0 for certain preventive generic prescription drugs
- Prescription home delivery services through Express Scripts
- General medicine and mental health support through RediMD and Teladoc
- Add-on benefits such as rewards points, fitness membership, nutrition counseling and more
- Low Insulin Copays Formulary insulin copays are capped at \$25 for a 31-day supply and \$75 for a 60- to 90-day supply. In 2024, you won't have to meet your deductible and you won't pay the full cost of the insulin.
- SaveOnSP \$0 copays on specialty drugs covered under the SaveOnSP drug list after you meet your deductible

## **How TRS-Care Standard Works**

- You pay an annual in-network individual deductible of \$1,600 (or \$3,200 if you cover dependents in a family plan) for medical care and prescription drugs before the plan starts to pay its share of your health care expenses.
- If you use in-network doctors and hospitals for your health care, you benefit from lower costs for care and the convenience of having your claims filed automatically.
- Once you meet your annual in-network deductible, the plan pays 80% of your eligible in-network medical and prescription expenses; this is called coinsurance.
- Once you meet your plan's maximum outof-pocket expenses (MOOPs) for the year (\$5,650 for individuals or no more than \$11,300 for families when you use in-network providers), the plan pays 100% of your eligible medical and prescription drug costs.
- You have a separate deductible for care from doctors and hospitals not in the network. So, think carefully before you choose an out-ofnetwork provider. It will take longer to meet your deductible, and you won't benefit from the plan's lower rates for health care services.

## Table 1. 2024 TRS-Care Standard Plan

Your 2024 TRS-Care Standard plan is administered by BCBSTX (medical) and Express Scripts (prescription drugs). All copays in Table 1 count toward your MOOP, including TRS virtual health and insulin.

Deductibles for medical and prescription expenses	In-Network: \$1,600 individual; \$3,200 family Out-of-Network: \$3,200 individual; \$6,400 family
Coinsurance for medical and prescription expenses	In-Network: You pay 20% after you meet your deductible Out-of-Network: You pay 40% after you meet your deductible
Maximum out-of-pocket (MOOP) costs for medical and prescription expenses	In-Network: \$5,650 individual; \$11,300 family Out-of-Network: \$11,300 individual; \$22,600 family
TRS Virtual Health	RediMD: \$30 copay per visit, which applies to your deductible Teladoc: \$42 copay per visit, which applies to your deductible When you meet your deductible, the plan pays 80% and you pay 20%.
TRS Virtual Health (Teladoc — Mental Health)	Initial psychiatry session: \$185 copay, which applies to your deductible Ongoing psychiatry session: \$95 copay, which applies to your deductible Psychologist, licensed clinical social worker, counselor or therapist session: \$85 copay, which applies to your deductible
Generic Drug Coverage	\$0 for certain medications that prevent chronic conditions
Insulin Copay	\$25 copay for 31-day supply \$75 copay for 61- to 90-day supply
SaveOnSP	\$0 copay for specialty drugs on the SaveOnSP drug list after you meet your deductible

## **Out-of-Pocket Costs**

Your out-of-pocket costs are what you pay for health care services, including deductibles and coinsurance.

### Here's an example:

- You visit an in-network specialist (e.g., a dermatologist) for rosacea.
- The office staff tells you that your dermatology visit is \$100.
- If you haven't met your deductible, you pay \$100 to your doctor. Your plan applies the \$100 you paid toward your annual deductible.
   That \$100 is an out-of-pocket cost for you.
- If you meet your deductible, you might have to pay 20% coinsurance or \$20, and your health plan will pay 80% or \$80 of the \$100 price of your in-network services. Your out-of-pocket cost is \$20.

## **Maximum Out-of-Pocket**

The limit on the amount you pay in a single year for health care costs is called your maximum out-of-pocket (MOOP). After you meet your MOOP, your health plan pays 100% of your eligible medical and prescription drug costs for the rest of the calendar year.

Your MOOP amount resets every Jan. 1, just like your deductible.

Out-of-pocket costs have three common categories:

### 1. Premiums

Your premium is the set amount you pay each month for your health insurance. It doesn't apply to your deductible. **Table 3. 2024 Monthly Premiums** on **page 8** shows your monthly premium costs.

### 2. Deductibles

Your deductible is the amount of money you must spend out-of-pocket before your health plan begins to pay its share of your health care costs. A few things to remember:

- Any eligible medical or prescription drug expense applies to your deductible.
- You pay the full cost of your medical and prescription costs until you reach your deductible (\$1,600 for an individual or \$3,200 if you cover dependents in a family plan).

- A single person's expenses will not exceed the individual maximum out-of-pocket, even if they are on the family plan. Out-ofpocket expenses for the entire family will not exceed the family limit.
- You have separate deductibles for in- and out-of-network expenses. This means you cannot apply out-of-network care to your in-network deductible.
- Your deductible starts over each plan year on Jan. 1.

## 3. Coinsurance

When you pay or meet your deductible, your health plan starts to pay a percentage of your medical and pharmacy expenses, and you pay a percentage. The percentage you pay is called "coinsurance."

## It pays to stay in-network

If you go out-of-network, your individual deductible increases to \$3,000, and your coinsurance doubles to 40%. Not only that, your plan does not apply out-of-network expenses to your in-network deductible. You may also have to pay the difference between your plan's allowable rate for the service and the amount of your out-of-network hospital or doctor bills.

That's why it pays to compare costs of health care services and make an informed decision. Log in to BAM<sup>SM</sup> to use the Provider Finder tool to find in-network providers and the Cost Estimator tool to compare the costs for different services.

Table 2. Your Health Plan in Action		
Deductible	Coinsurance	Maximum Out-Of-Pocket
\$1,600 for individual coverage (in-network)	You pay 20% (in-network)	\$5,650 for individual coverage (in-network) or \$11,300 for family coverage (in-network)
When you go to an in-network doctor or get a prescription drug, you pay the full cost of the service or prescription drug until your covered medical costs reach \$1,600 (or \$3,200 if you cover your family).	Once you pay \$1,600 (or \$3,200 if you cover your family) for in-network medical and pharmacy costs, your health plan starts to pay 80% of the costs. You pay only 20% of your expenses.	Once you pay \$5,650 (or \$11,300 if you cover your family) toward deductibles and coinsurance out of your pocket, the plan pays 100% of your costs for the rest of the calendar year.
Example: You visit an allergist, and the negotiated rate is \$150. You pay in full, and your plan subtracts that amount from your deductible.	Example: You visit the same allergist after you meet your deductible. You pay 20% of the cost of the visit, or \$30. Your TRS-Care plan pays the rest.	Example: The allergist says you need outpatient sinus surgery, which costs \$30,000. You already met your \$1,600 individual deductible, which counts toward your maximum out-of-pocket. At this point, you pay the remaining \$4,050 to meet your maximum out-of-pocket of \$5,650, at which point your plan begins to pay 100%.
Visit cost: \$150	Visit cost: \$150	Surgery cost: \$30,000
You pay: \$150	You pay: \$30	You pay: \$4,050 to meet your maximum out-of-pocket.
Your remaining deductible: \$1,350	Your plan applies this amount toward your maximum out-of-pocket.	The plan pays the rest.

## **2024 Monthly Premiums**

Table 3. 2024 Monthly Premiums		
Most Non-Medicare Retirees	Non-Medicare Retirees with Disabled Children (of any age)*	
Retiree only: \$200	N/A	
Retiree + Spouse: \$689	N/A	
Retiree + Child(ren): \$408	Retiree + Child(ren): \$208	
Retiree + Family: \$999	Retiree + Family \$799:	
Surviving Child(ren): \$208	N/A	

<sup>\*</sup>TRS reduces monthly premiums for non-Medicare retirees with disabled children by \$200 in tiers that cover children. It is the participant's responsibility to notify TRS if a child becomes disabled.



## Make every health care dollar you spend go further.

Use in-network doctors and hospitals so your plan can apply every eligible expense toward your deductible. In-network doctors have lower, contracted rates, which means less money out of your pocket.

Use Provider Finder at <a href="https://www.bcbstx.com/trscarestandard/doctors-and-hospitals">www.bcbstx.com/trscarestandard/doctors-and-hospitals</a> to find in-network providers.

## Take advantage of \$0 prescription drugs.

If you take certain generic medications classified as "preventive," such as a prescription drug used for hypertension, a heart condition or depression, you may get your medication at no cost to you. This is an important way that TRS invests in the health of retirees like you. See Filling a Prescription on page 14 for details.

# Remember

The TRS retiree or surviving spouse's Medicare eligibility status, regardless of their dependents' Medicare status, determines their premiums. For example, if you're a TRS retiree and you're not yet eligible for Medicare and you cover your spouse who is eligible for Medicare, you pay \$689 per month because you, the retiree, are not yet eligible for Medicare.

## Planning to Retire Due to a Disability?

If you're planning to retire due to a disability, you'll pay one of the premiums in **Table 4. Premiums for Disability Retirees Who Retired Before Jan. 1, 2017.** Premiums vary if you cover dependents.

## Already Retired Due to a Disability?

If you retired before Jan. 1, 2017, get TRS disability benefits, and are not eligible for Medicare, you still won't pay a premium for retiree-only coverage during the 2024 plan year (Jan. 1 – Dec. 31, 2024). TRS reduces monthly premiums that cover a spouse or dependent by \$200. See Disability Retirees on page 18 for more information.

Table 4. Premiums for Disability Retirees Who Retired Before Jan. 1, 2017		
Retiree only	\$0	
Retiree + Spouse	\$489	
Retiree + Children	\$208	
Retiree + Family	\$799	

# Pop Quiz


**Q:** You go to your in-network doctor because you can't get rid of a cough. The doctor says you have bronchitis. The full cost of your visit is \$100, but you reached your deductible.

## What is your cost?

- **A.** My cost is \$0 because it's preventive care.
- **B.** My cost is \$100.
- **C.** My cost is \$20 (20% of the full cost).
- **A:** C is the answer. The cost of this in-network visit is \$20, or your 20% share of the coinsurance.

Remember, we're talking about in-network. If you go out-of-network, you pay 40% of your plan's allowable rate plus the full difference of the allowable rate and what the doctor bills (assuming you met your out-of-network deductible).

# **Using Your TRS-Care Standard Health Plan**



## **Choosing Your Doctor**

Your primary care provider (PCP) is your partner : in better health and your home base for the services you and your family need to stay well — from routine, preventive care to injury or illness. Over time, they get to know you and, your health history, needs, and goals. They'll help you determine how to reach those goals and stay healthy.

If you have a health concern or a chronic condition, your PCP helps you navigate the health care system. Even if you're healthy and active, your PCP helps you stay that way by keeping your health care needs and goals on track. Establish care with a PCP you can trust and build a long-lasting relationship with — to make it easier to talk about your personal health.

With the thousands of doctors and hospitals in the BCBSTX network, chances are you'll find one vou like.

Locating an in-network doctor couldn't be easier.

Here's how:

- · Visit TRS-Care Standard at www.bcbstx.com/trscarestandard
- · Select Doctors and Hospitals to use Provider Finder.

0R

· Call a Personal Health Guide at 1-866-355-5999, 24 hours a day, seven days a week.

#### **Know Your Network**

One of the most valuable features of your health plan is the network of doctors and hospitals you can access for your health care. When a doctor is in-network, it means they worked with our health plan on a mutually agreed upon rate for their services.

In contrast, out-of-network doctors have not agreed to your plan's rates. That's why going out-of-network is like driving a car without

brakes — you have little control over the amount of money you spend for your care. Disadvantages include:

- You don't have the benefit of prenegotiated rates for your health care.
- Out-of-network doctors and hospitals can charge market prices, which means you may have to pay the entire difference between your plan's allowable rate and the doctor or hospital rate. Beware — costs above the plan's allowable rate don't apply to your maximum out-of-pocket.
- You don't get to count out-of-network charges against your in-network deductible.
- You may also have to deal with extra paperwork because out-of-network doctors may require you to file your own health care claims.

The bottom line:

If you use an out-of-network provider, regardless of the circumstances, you'll most likely pay more — maybe much more — than the usual in-network deductible and coinsurance amounts.



## **Going to the Doctor**

Regularly seeing a PCP or family doctor leads to lower costs and better health.

An annual wellness visit — provided at no cost with your preventive benefits — is a big part of that. This is the opportunity for your doctor to see the big picture of how you're doing and ensure you're symptom-free.

If you get a clean bill of health, great. You can then maintain, manage and even improve your health by getting regular checkups, following your doctor's advice, and using the health and wellness tools that come with your plan.

When you make an appointment for your annual wellness visit, let the scheduler know to code your visit as preventive care. If you talk about an ongoing condition or get diagnostic care during your annual wellness visit, it will no longer qualify as preventive care, and you'll be responsible for applicable deductibles or coinsurance.

Your annual wellness visit makes your doctor aware of early or worsening signs of illness or disease. When it comes to your health, the sooner you know, the better. Keep in mind some serious conditions have no signs or symptoms.

Your annual wellness visit is your first line of defense.

# **Covered Services and Preventive Care Services**

If you go to an in-network doctor symptom-free for any kind of preventive exams or screenings (including certain cancer screenings), you pay nothing. But not all visits to the doctor are preventive care; some are diagnostic care.

A diagnostic visit is when you go to the doctor for a specific issue, treatment, health condition, or for ongoing treatment of a medical condition, or lab work or other tests for a known problem. The difference between preventive and diagnostic care can be tricky.

For example, you go to your in-network doctor for a preventive care visit that you planned would be at no cost to you, like your annual physical. During the exam, you say that your shoulder hurts. Your doctor looks at it, discovers you have arthritis and prescribes a medication. In this case, your preventive visit became an office visit for a specific illness or injury, and now you get a bill for a diagnostic care visit.

Your health plan covers 100% of your preventive care with in-network providers, so use this valuable benefit for things like:

- blood pressure screening
- · cholesterol screening
- annual wellness visit
- diabetes (Type 2) screening
- depression screening
- lung cancer screening
- · routine mammograms
- certain vaccinations like an annual flu or shingles shot

Remember, your PCP knows your overall health history and can guide you toward preventive care to help you be healthy and active. You'll find a full list of preventive services covered by your health care plan at <a href="https://www.trs.texas.gov/Pages/">https://www.trs.texas.gov/Pages/</a> healthcare covered preventive care.aspx.

Visit https://www.trs.texas.gov/Pages/healthcare\_covered\_preventive\_care.aspx for a full list of preventive services covered by your TRS-Care Standard health care plan.



**Q:** A woman who takes medicine for high cholesterol has an annual wellness exam and gets a cholesterol test.

The same woman makes quarterly visits to her in-network doctor for blood tests to check her cholesterol levels and to make sure her medication dosage is correct.

Which scenario is preventive and covered at no cost?

**A:** The first scenario is no cost. The office visit and blood test are preventive because they're part of an overall wellness exam. The blood tests in option two are not preventive because they treat an existing condition.



# **Quick Tips**

## Not all doctors are created equal.

So, when you're looking for one, be sure to use Provider Finder. From cost and quality information for in-network providers to candid reviews from real patients, Provider Finder is a valuable tool to help you find the right health care solutions.

Go to <a href="https://www.bcbstx.com/trscarestandard">www.bcbstx.com/trscarestandard</a> and select <a href="https://www.bcbstx.com/trscarestandard">Doctors and Hospitals</a> to get started.

## **Getting Care When You're Sick or Injured**

When you're not feeling well or are injured and it's not an emergency, your first call should be to your PCP. They know your health history and can provide you with the most informed care. It's also the most cost-effective place to start if you're not sure you should see a specialist.

But if your doctor's office is closed and you can't get an appointment, or you don't have an established relationship with a PCP (we can help you with that, too) — the good news is that you have other options.

## **Getting Care from Home**

- Connect with a doctor by phone, tablet, or computer 24/7 with Teladoc.
- Call **1-855-Teladoc** (**1-855-835-2362**).
- Teladoc doctors diagnose non-emergency medical problems, recommend treatment, call in prescriptions to a pharmacy of your choice, and more.
- Pay a \$42 consultation fee (which counts toward your deductible and maximum outof-pocket).
- Call the 24/7 Nurseline (1-833-968-1770), anytime.

Your TRS-Care Standard plan also features Teladoc Mental Health through TRS Virtual Health as part of the benefits package. Taking care of your mental health is an essential part of your overall well-being. With Teladoc Mental Health, adults 18 and older can get care for depression, anxiety, stress, grief, and more.

Scheduling a visit with a psychiatrist or therapist is easy and convenient. Make an appointment seven days a week, from 7 a.m. to 9 p.m. local time. Teladoc Mental Health confirms appointments within 48 hours.

You can schedule your appointment online or with the Teladoc app. The doctor determines appointment length. Visits with a provider who is not a medical doctor (MD) are generally 45 minutes. Visits with a behavioral health provider are offered only through video appointments. Choose to see a psychiatrist, psychologist, social worker, or therapist and establish an ongoing relationship. You must schedule appointments in advance.

#### **Retail Clinics**

Retail or "walk-in" clinics, such as those in Walgreens, CVS and HEB stores are good choices if you have a minor illness like a sore throat or earache and can't get an appointment with your PCP.

The cost for retail clinics is typically lower than for urgent care clinics but be aware that retail clinics can't handle urgent health needs, such as broken bones.

## **Urgent Care or Acute Care Clinics**

Urgent care or acute care clinics are for after-hours care when your doctor's office is closed or when an immediate health need doesn't require a hospital emergency room (ER) visit.

Typical services at an urgent care clinic include treatment for broken bones, cuts and burns, asthma and bronchitis. The cost for urgent care clinics is typically more than for retail clinics, but much less than an ER.

## **Emergency Room**

Call 911 or go to the nearest ER for lifethreatening emergencies. Your plan will pay at in-network rates in most cases.

Finding Urgent and Emergency Care Near You Get familiar with the urgent care centers and walk-in clinics in your neighborhood. Find an in-network hospital-based ER before you need one.

- Go to www.bcbstx.com/trscarestandard.
- Select "Doctors and Hospitals" and "Provider Finder".
- Click "Browse by Category" and chose Urgent Care Center.



## Beware of freestanding ERs that look like urgent care clinics.

Understanding the difference can have a big impact on your out-of-pocket costs for care. How do you spot one? Freestanding ERs are not physically attached to hospitals. You're more likely to see one next to your grocery store. They are required to have the word "emergency" in their name.

## Lab, X-Ray or Other Diagnostic Tests

Just because your doctor is in-network doesn't mean the labs or diagnostic testing and screening facilities they use are in-network. The unexpected cost of an out-of-network lab, X-ray, or test can be unpleasant, so know **before you go** to make sure your plan covers services at an in-network rate.

## **Researching Services and Prices Can Save** You Money.

The cost of many common medical procedures can vary widely with no correlation to the quality of your care.



## **Example:**

**Magnetic Resonance Imaging** (MRI) Tests

Providers use an MRI when they need a high-resolution view of what's happening inside your body. But it's important to know the cost of having an MRI can vary greatly depending on where you get one.

MRI and Computed Tomography (CT) scans have the highest variability in costs of any type of medical imaging. Sometimes, the price can vary by ten times among locations, and that's without any difference in quality.

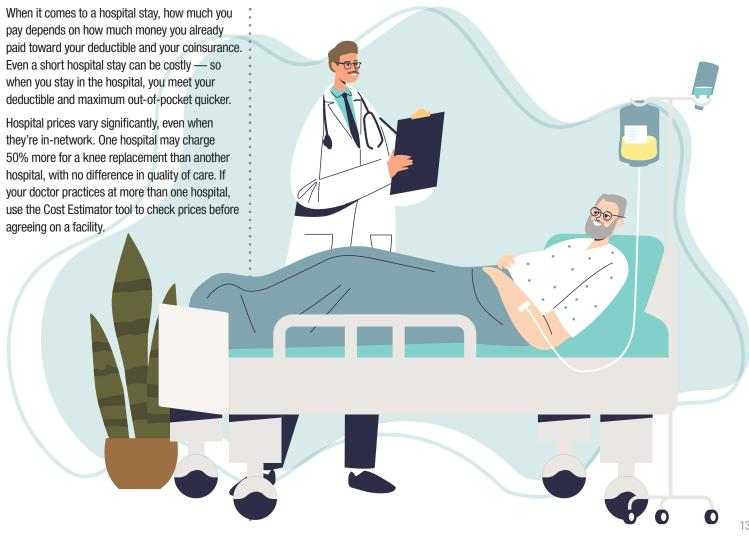
# **BCBSTX's Cost Estimator Lets You Compare**

Provider Finder helps you to manage every aspect of your health online, anytime:

- The Cost Estimator lets you compare actual costs for common procedures and treatments before you get care.
- · Use your Personal Health Record to understand the care you got and sign up for customized alerts.
- Sign in to Teladoc.

Go to www.bcbstx.com/trscarestandard and select Doctors and Hospitals and Provider Finder to get started.

# Staying in the Hospital



## Filling a Prescription

Express Scripts offers a broad choice of pharmacies, so you're likely to find a convenient location in your neighborhood. Find a pharmacy near you at https://express-scripts.com/ trscarestandard.

## When You Need to Fill a Prescription

As with medical benefits, you must meet your deductible before your plan starts to pay its share of prescription drug costs. Once you meet your deductible, you pay just 20% of your medication costs if the medications are part of the formulary.

You can choose how to fill prescriptions and save on the medications you use.

- 1. For short-term prescriptions (up to a 31-day supply), visit any pharmacy in the Express Scripts retail network. To find a network pharmacy, visit <a href="https://www.express-scripts">https://www.express-scripts</a>. com/trscarestandard.
- 2. You may also use out-of-network pharmacies, but you may pay more out-of-pocket for your medication. And remember, the cost of your prescriptions do not apply toward your innetwork deductible.

If you need to fill an ongoing or maintenance medication, save time and energy with these convenient options:

- Use Express Scripts Home Delivery. You can order up to a 90-day supply of your medication and have it delivered to any United States address. Pay by credit card, check or money order. To start home delivery, ask your doctor to send an electronic prescription to Express Scripts Pharmacy or call TRS-Care Standard Express Scripts Customer Support at (855) 778-1459. Visit https://www.expressscripts.com/trscarestandard to learn more.
- Visit an Express Scripts network retail **pharmacy**. Participating network pharmacies can fill a 60- to 90-day medication supply. To find network retail pharmacies near you, visit https://express-scripts.com/trscarestandard or call Express Scripts customer service at 855-778-1459 (TTY: 711).

### If You Need to Fill a Specialty Medication

Express Scripts' specialty medication pharmacy is called Accredo Pharmacy. Plan participants must fill specialty medications with Accredo.

Specialty medications are drugs that manage a chronic or complex health condition. They may require temperature control or other special handling. To learn more, visit <a href="https://www.accredo.">https://www.accredo.</a> com/trscarestandard.

## **Take Advantage of No-Cost Prescription Drugs** to Protect Your Health

Your TRS-Care Standard health plan includes full coverage for certain generic drugs classified as preventive medications, or drugs that prevent a condition, not treat an existing one.

If you have a medication prescription in one of the classes listed below, your medication may be preventive, and you may be eligible to get the drug at no cost.

Check the list of preventive drugs at https://express-scripts.com/trscarestandard to see if your drug is on the list. Make the most of this valuable benefit.



### Find out if your specialty medication qualifies for a discount.

Some specialty medications qualify for third-party copayment assistance programs that can lower your out-of-pocket costs. If you use third-party copayment assistance for specialty medication, you won't get credit toward your out-of-pocket maximum or deductible for any copayment or coinsurance amounts applied to a manufacturer coupon or rebate.

Types of Generic Preventive Medications You May Be Able to Get at No Cost\*

**CARDIOVASCULAR DIABETES HYPERTENSION MENTAL HEALTH** ASTHMA/COPD

**AND MORE** 

View the generic preventive drug list at https://www.express-scripts.com/trscarestandard.

# **How to Avoid Unexpected or Unnecessary Health Care Costs**

Most of us don't like surprises, especially when it comes to how much we pay for something. Too often, it feels like health care is full of financial "gotchas." Use these tips to avoid unpleasant surprises.



## Stay In-Network

Make sure your doctors, specialists, hospitals, labs and diagnostic facilities are in-network. It's easy to look up doctors and facilities to see if they're in-network with the Provider Finder tool at <a href="https://www.bcbstx.com/trscarestandard">https://www.bcbstx.com/trscarestandard</a>.



## **Research Prices for Diagnostic Services**

From MRIs to CT scans, the same screening, service or procedure can have a huge price difference, depending on where you get it. In health care, higher cost doesn't necessarily mean better quality. The same applies for routine hospital procedures, such as hip or knee replacements. Use the Cost Estimator at <a href="https://www.bcbstx.com/trscarestandard/tools-and-resources/estimating-costs">https://www.bcbstx.com/trscarestandard/tools-and-resources/estimating-costs</a> for price comparisons before you get the service.



### **Consider Alternatives**

TRS Virtual Health gives you access to doctors through a phone or video visit for nonemergency issues. You can even use it to get quick medical advice 24/7. At only \$30 per consultation, it can be more cost-effective than a traditional doctor's visit for a minor health condition.

If you need to see a doctor in person or after hours, consider a retail clinic or urgent care center instead of an ER.

If you must go to the ER, avoid freestanding ERs. Freestanding ERs are typically not in-network. Unlike urgent care facilities, freestanding ERs aren't affiliated with a hospital. Independent groups or people own them. Because TRS does not contract with freestanding ERs, they won't give you a lower negotiated price like you have with an in-network hospital-affiliated ER. Save time and money by staying in-network.



### **Use Generic Drugs**

Ask your doctor about switching to a generic drug if you use a brand-name medication. If your drug has no generic option, ask your doctor to choose a preferred brand-name medication from the Express Scripts formulary list. And don't forget that many generic preventive medications are available to you at no cost.



### Trust, but Verify.

Providers file millions of claims through the health care system every year. So, it's a good idea to compare the amount your doctor charges you against your Explanation of Benefits. Call a Personal Health Guide at **1-866-355-5999** to correct discrepancies.



## Mediation

You may have had emergency care, health care or medical services or supplies from an out-of-network facility, emergency care provider or facility-based provider. If you get a bill for more than \$500 (not including your copay, coinsurance and deductible), you may have the right to dispute the charges and ask for mediation.

If the bill is eligible for mediation, get more information and find out if you can lower your out-of-pocket costs by visiting the Texas Department of Insurance at <a href="https://www.tdi.texas.gov/medical-billing/surprise-balance-billing.html">https://www.tdi.texas.gov/medical-billing/surprise-balance-billing.html</a> or calling 1-800-252-3439. If you get a bill from any out-of-network provider that concerns you, call a Personal Health Guide at 1-866-355-5999 and ask a for a claim review.



#### Appeals

When you use your health care, a denied claim is possible. It's a good idea to understand the appeals process for denied claims. To learn more, visit https://www.trs.texas.gov/Pages/healthcare-file-medical-claims.aspx.

## **Saving Money with a Health Savings Account**

A health savings account (HSA) is a special type of savings account that helps people save money tax-free to pay for health care expenses. It's a popular choice for many people because it's easy to open, simple to use, and offers you a chance to save on health care.

TRS-Care Standard is an "HSA-qualified" plan, which means that you can take advantage of the savings associated with opening and funding an HSA.

You can deduct deposits you make into your HSA from your income taxes if you spend the money to cover medical expenses. Interest your HSA deposits earn is tax-free if you spend the money on medical care. People often use HSAs with high-deductible health plans to help cover out-of-pocket medical costs.

### **How HSAs Work**

If you want to open an HSA, visit a financial institution that offers them. You will own the account and make all deposits. In 2024, you can make deposits up to \$4,150 a year for an individual and \$8,300 for a family. These limits

may change each year. Use your HSA to help pay your deductible and for most other health care expenses, including dental and vision services.

However, because you will likely deduct deposits from your income taxes and the money grows tax-free, be certain to spend these funds only on approved medical costs.

If you spend money in your HSA on other things, you must pay taxes and penalties. For a complete list, see <a href="https://www.irs.gov/forms-pubs/about-publication-502">https://www.irs.gov/forms-pubs/about-publication-502</a>.

Using the funds in your HSA is easy! You can:

- A. Transfer the money from your HSA to your checking account to cover the cost of a health care service; or
- **B.** Open an account with a bank that offers debit cards with their HSAs and use the HSA debit card to pay for the health care service.

**Keep track of your receipts** in case the IRS asks you to prove that you used the money only on medical expenses.

You own the HSA and the money you deposit in the account is yours. Unlike a flexible spending account, money and interest you earn and do not spend stays in your account for the next plan year.

TRS does not administer HSAs, but you can easily get one on your own. Most banks offer HSAs. Opening one is just like opening any other type of savings account. You can start looking for an HSA institution any time. But you can't deposit money into your HSA until your TRS-Care Standard coverage starts.



# **Eligibility and Enrollment**

This section provides an overview of TRS-Care Standard eligibility requirements and the enrollment process. For more information about your health plan, please refer to the *TRS-Care Benefits Booklet*, at <a href="https://www.bcbstx.com/">https://www.bcbstx.com/</a>



## **Who Can Enroll in TRS-Care?**

### **Service Retirees**

A service retiree must have at least 10 years of service credit in TRS when they retire. This service credit may include up to five years of military service credit, but it may not include other purchased special or equivalent service credit. In addition to the required 10 years of service credit, you must meet one of the following requirements at retirement:

- the sum of your age and years of service credit in TRS equals or exceeds 80 (with at least 10 years of service credit), regardless of whether you had a reduction in the retirement annuity for early age (years of service credit can include purchased service); or
- 2. you have 30 or more years of service credit in the TRS pension (including purchased service).

You may not use combined service credit under the Proportionate Retirement Program to establish eligibility for TRS-Care or any type of benefits other than service

Care or any type of benefits other than service retirement benefits. A service retiree is not eligible to enroll in TRS-Care if they're eligible for Employees Retirement System of Texas (ERS), the University of Texas (UT), or the Texas A&M System health benefit program coverage.

## **Disability Retirees**

People are eligible to participate in TRS-Care when they become a disability retiree under the TRS pension. Once enrolled in TRS-Care as a disability retiree, participation continues if the person is a disability retiree under the TRS pension fund. If you're applying for health coverage because of a disability, TRS may contact you to validate your Medicare Social Security disability status.

Coverage for a disability retiree with fewer than 10 years of service credit in the TRS pension continues only up to the total number of years of service credit. Hence, coverage for such a disability retiree ends when disability retirement benefits under the TRS pension fund end. A disability retiree is eligible to enroll in TRS-Care even if they are eligible for ERS, the UT System, or A&M System health benefit program coverage.

## **Dependents**

The following dependents are eligible to enroll in TRS-Care:

- Your spouse (including a common-law spouse — a common-law marriage is not a special enrollment event unless a Declaration of Common Law Marriage is filed with an authorized government agency).
- . A child under the age of 26 who is:
- a natural child;
- an adopted child, or one lawfully placed for adoption;
- a foster child;
- a stepchild;
- a grandchild who lives with the retiree or surviving spouse and depends on the retiree or surviving spouse for at least half of the child's support; or
- any other child in a regular parent-child relationship with the retiree or surviving spouse as TRS determines.
- A child (regardless of age) who lives with or regularly gets care from the retiree or surviving spouse, if the child has a mental disability or physical incapacity to such an extent to depend on the retiree or surviving spouse for care and support, as TRS determines.

Some types of dependents require more documentation to establish that they meet eligibility criteria.

## **Other Scenarios**

### I am enrolled in TRS-ActiveCare.

TRS-Care (for retirees) is a separate plan from TRS-ActiveCare (for working school employees). When you retire, you must submit an enrollment form to tell TRS if you want to enroll yourself and your dependents in, or defer enrollment in, TRS-Care. Contact your school official to verify your TRS-ActiveCare end date.

## Both spouses are TRS pension retirees.

If both spouses are TRS pension retirees, and each individually meets TRS-Care eligibility requirements, each can enroll separately in TRS-Care as individuals, which may be financially advantageous. Call TRS Health at 1-888-237-6762 for more information.

A TRS pension retiree can get coverage under TRS-ActiveCare as a dependent of an active employee enrolled in TRS-ActiveCare.

## **How to Enroll**

After you submit your *Application for Service Retirement* and TRS processes it, you'll get a TRS-Care enrollment packet with an *Initial Enrollment Application for TRS-Care*. If you want to enroll in TRS-Care, complete the *Initial Enrollment Application for TRS-Care* and return it to TRS.

If you're applying for disability retirement, TRS will send you a TRS-Care enrollment packet if the TRS Medical Board approves your disability retirement.

During your Initial Enrollment Period for TRS-Care, if you choose not to enroll, you don't need to take action. But please note that you can enroll in

TRS-Care only when you become Medicareeligible or have a Special Enrollment Event outside of your Initial Enrollment Period (see When You May Enroll on **this page** and Special Enrollment Events on **page 21**). To enroll in TRS-Care, submit a TRS-Care Enrollment Application.

# When You May Enroll

# **Initial Enrollment Period at Retirement**

If you're a service retiree, your Initial Enrollment
Period is the **later** of the period that begins on the:

- A. Effective date of your retirement your Initial Enrollment Period expires at the end of the last day of the month that is three consecutive calendar months, but in no event less than 90 days, after your effective retirement date; or
- B. Last day of the month TRS gets your election to retire your Initial Enrollment Period expires at the end of the last day of the month that is three consecutive calendar months, but in no event less than 90 days, after the last day of the month TRS gets your election to retire.

Your TRS-Care *Initial Enrollment Application* is due no later than the last day of your Initial Enrollment Period.

See Table 5. Initial Enrollment Period for TRS-Care for more information.

# Initial Enrollment Period at Disability Retirement

If you're a disability retiree, your Initial Enrollment Period:

- **begins** on the date the TRS Medical Board approves your disability retirement; and
- expires at the end of the last day of the month that is three consecutive calendar months, but in no event less than 90 days, after the date the TRS Medical Board approves your disability retirement.

## Initial Enrollment Period Due to Death of a Retiree or Active Member

The Initial Enrollment Period in TRS-Care for an eligible surviving spouse of a deceased retiree and for an eligible surviving dependent child of a deceased retiree expires on the last day of the month that is three consecutive calendar months, but in no event less than 90 days, after the retiree died.

The Initial Enrollment Period in TRS-Care for an eligible surviving spouse of a deceased active member and an eligible surviving dependent child of a deceased active member expires on the last day of the month that is three consecutive calendar months, but in no event less than 90 days, after the active member died.

<b>Table 5. Initial Enrollment Period for</b>	
TRS-Care	

Three consecutive months but no less than 90 days

RETIREMENT DATE	APPLICATION DUE DATE
Sept. 30	Dec. 31
Oct. 31	Jan. 31
Nov. 30	Feb. 28 (or 29)
Dec. 31	March 31
Jan. 31	April 30
Feb. 28 (or 29)	May 31
March 31	June 30
April 30	July 31
May 31	Aug. 31
June 30	Sept. 30
July 31	Oct. 31
Aug. 31	Nov. 30

## When Does My Coverage Start?

## **Effective Coverage Date**

Your effective coverage date is:

- 1. the first day of the month after your effective retirement date if TRS gets your TRS-Care *Initial Enrollment Application* on or before your effective retirement date; or
- 2. the first day of the month after TRS gets your TRS-Care *Initial Enrollment Application* if TRS gets your *Initial Enrollment Application* after your effective retirement date but in your Initial Enrollment Period.

If you want your coverage to start the first of the month after your retirement date, TRS must get your application before your retirement date. This also applies to disability retirees.

During your Initial Enrollment Period, you may make changes to your coverage elections. The effective coverage date for new elections is the first day of the month after TRS gets your new application asking for retirement coverage.

## **Deferring Coverage**

During your Initial Enrollment Period, you may postpone the effective date of your TRS-Care coverage to the first of any of the three months immediately after the month after your retirement date. For example, if you retire on May 31, you may defer your TRS-Care effective date (normally June 1) to July 1, Aug. 1, or Sept. 1.

For a deferred effective date, you must write the coverage effective date in the space provided on the TRS-Care *Initial Enrollment Application*. If you have questions about deferring your effective coverage date, please call TRS Health at **1-888-237-6762**.



# **Special Enrollment Events**

Special Enrollment Events are chances to enroll in TRS-Care outside your Initial Enrollment Period. You may become eligible for TRS-Care under special enrollment provisions of the Health Insurance Portability and Accountability Act (HIPAA).

Special enrollment events have two general categories:

- A person has an involuntary loss of comprehensive health coverage; and
- 2. A person gets a new dependent.

# Loss of Eligibility for Other Coverage If a Retiree or Surviving Spouse Loses Coverage

If you, as a retiree or surviving spouse, aren't enrolled in TRS-Care, and through no fault of your own, lose your comprehensive health coverage with another health plan, you may be able to enroll in TRS-Care under a Special Enrollment Event. But, you must otherwise be eligible for TRS-Care and be able to show that you involuntarily lost comprehensive health coverage. Loss of disability, specified disease, vision, dental, or other coverage that is not comprehensive health coverage are not Special Enrollment Events.

If you're not enrolled in TRS-Care when you lose comprehensive coverage through no fault of your own, you may enroll yourself and your eligible dependents in TRS-Care within 31 days after you lose other comprehensive health plan coverage. But if you're enrolled in TRS-Care when you lose other comprehensive health plan coverage, you can't enroll your otherwise eligible dependents.

Should you lose coverage with another plan, keep your notice of termination letter to show TRS that your loss of coverage was involuntary.

# If a Spouse or Other Eligible Dependent Loses Coverage

When a spouse or other eligible dependent is not enrolled in TRS-Care, and through no fault of their own, they lose comprehensive health coverage with another health plan, you may enroll your eligible dependents in TRS-Care within 31 days after the dependent's involuntary loss of the other health plan coverage. If you enroll an eligible dependent, you must also enroll in TRS-Care if you're not already enrolled.

Examples of involuntary loss of comprehensive health coverage include:

- divorce or legal separation results in you losing coverage under your spouse's comprehensive health plan;
- a dependent is no longer covered under a parent's comprehensive health plan;
- your spouse's death leaves you without comprehensive health coverage under their plan;
- your employment ends along with coverage under your employer's comprehensive health plan, or your spouse's employment ends along with your coverage under your spouse's employer's comprehensive health plan;
- your employer reduces your work hours to the point where their comprehensive health plan no longer covers you;
- your plan no longer offers comprehensive health coverage to certain groups of people (for example, people who work part time);
- a person loses coverage under the state's Children's Health Insurance Program (CHIP) or Medicaid, or becomes eligible to get premium assistance under those programs for group health plan coverage;
- a person involuntarily loses coverage under a Medicare supplement plan (for example, Medigap) or an individual Medicare Advantage plan; and
- you no longer live or work in an HMO's service area and lost comprehensive health coverage.

Among other possible events, these are not Special Enrollment Events:

- Voluntarily dropping other coverage due to a premium increase;
- Termination of coverage for failure to pay your premium; and
- Termination of coverage for cause, (like making a fraudulent claim or intentionally misrepresenting material fact in connection with the plan).

## **New Dependents**

A retiree or surviving spouse (enrolled or otherwise eligible for TRS-Care) who gets an eligible dependent through marriage, birth, adoption, placement for adoption, or guardianship, must notify TRS in writing within 31 days of the date they got the eligible dependent, for the enrollment to be valid.

For example, if an otherwise eligible retiree isn't enrolled in TRS-Care when they get married, the retiree may enroll themselves and their eligible dependents, during a special enrollment event. But a surviving spouse may not enroll a new spouse if the surviving spouse remarries.

## **Enrollment is effective:**

- in the case of the dependent's birth, on the date of the birth;
- in the case of the dependent's adoption, on the date of the adoption or placement for adoption; and
- in the case of guardianship, on the first day of the month after TRS-Care gets the written request.

TRS requires documentation to establish eligibility for all new dependents.

A common-law marriage is not a Special Enrollment Event unless a Declaration of Common Law Marriage is on file with an authorized government agency.

## **Other Enrollment Rules**

## **Adjustment Rule**

If, for any reason, a person enrolls in an inappropriate level of coverage, TRS will adjust their coverage to the appropriate level.

Benefits for claims incurred after the effective adjustment date are payable in accordance with the revised plan provisions. A person has no vested rights to benefits based on provisions of the plan in effect before the effective adjustment date.

An increase in the level of benefits because of a change in these amounts will not provide more benefits for covered medical expenses incurred before the date the change took effect.

## **Letter of Coverage**

TRS may ask you to provide a coverage letter with the exact dates your prior insurer provided your comprehensive health coverage and the reason you lost coverage. TRS may also ask you to provide other coverage letters for eligible dependents you want to enroll in TRS-Care.

# When Can TRS-Care Stop My Coverage?

Retiree coverage under TRS-Care ends when:

- The retiree is no longer eligible;
- TRS determines that the retiree or their covered dependent committed fraud;
- The retiree failed to make their required contribution; or
- TRS-Care discontinues.

## TRS-Care dependent coverage ends when:

- all dependent coverage under TRS-Care discontinues:
- a dependent enrolls in a plan offered by TRS-ActiveCare or a plan offered by a Texas public school not participating in TRS-ActiveCare;
- a dependent becomes eligible for coverage under a health plan administered by ERS, UT System, or Texas A&M;
- a dependent enrolls in TRS-Care as a retiree;

- the person no longer meets the TRS-Care definition of a dependent;
- the retiree's coverage ends;
- the retiree fails to make their required contributions; or
- TRS determines that the covered dependent committed fraud.

Failure to make a timely payment of the full amount of a required contribution for coverage results in termination of coverage at the end of the month the retiree made their last contribution.

# **Turning 65: A New Enrollment Opportunity**

If you're a retiree or surviving spouse under age 65, and you cancelled TRS-Care or didn't enroll during your initial enrollment period, you can enroll in TRS-Care when you turn 65. You may also add eligible dependents at that time.

Before your 65th birthday, TRS will send you (the retiree) a postcard with instructions on how to enroll. To enroll in TRS-Care at 65, you must ask for, complete and submit a TRS-Care *Age 65 Enrollment Opportunity Application* form no later than 31 days from the end of the month you turn 65. Call TRS Health at 1-888-237-6762 to ask for an application before your 65th birthday.

TRS does not always have information about surviving spouses in its records. Surviving spouses must ask for and submit their application for coverage no later than 31 days from the end of the month they turn 65.

This enrollment opportunity is not available to dependent spouses or children when they turn 65.

When you become eligible for Medicare, you must buy and maintain Medicare coverage, including Medicare Part B coverage, to enroll in the TRS-Care Medicare Advantage® medical plan and TRS-Care Medicare Rx® prescription drug plan. You risk losing all TRS-Care coverage if you don't have Medicare Part B coverage when you're eligible to buy it.

## What Should I Know?

When you reach age 65, you may have the chance to enroll in TRS-Care and add your eligible dependents. You'll also become eligible for Medicare, which works with the TRS-Care Medicare Advantage® and TRS-Care Medicare Rx® plans. Just submit a TRS-Care Age 65 Enrollment Opportunity Application. TRS will enroll you when they confirm your eligibility for TRS-Care and the plan(s) available to you.

## When Am I Eligible for Medicare?

In most cases, you're eligible for Medicare at age 65. But you may be eligible at any age if you got Social Security Disability benefits for a certain length of time.

## Medicare Eligibility at Age 65

TRS strongly urges you to enroll in Medicare as soon as you're eligible. You can enroll three months before the month you turn 65. The earlier you sign up, the sooner TRS can verify your Medicare status and enroll you in TRS-Care. Ideally, your Medicare coverage will start the first day of your birthday month. If your birthday is on the first of the month, your Medicare coverage will start the first of the previous month.

### **Shorter Enrollment Period for TRS-Care**

The period for enrolling in TRS-Care is shorter than the enrollment period for Medicare. The enrollment period for Medicare lasts for three months after the month of your 65th birthday. But you must apply for enrollment in TRS-Care no later than 31 days from the end of the month you turn 65.

You must buy and maintain Medicare Part B to be eligible for TRS-Care benefits after you become eligible for Medicare. TRS requires this even if you're not eligible for premium-free Medicare Part A. You don't have to buy Part A if you aren't already getting it for free, but you must buy Medicare Part B. If you do not buy and maintain Medicare Part B, you risk losing all TRS-Care coverage.

## Medicare Eligibility for End Stage Renal Disease (ESRD)

If you're eligible for Medicare due to ESRD, Medicare pays secondary to TRS-Care because federal rules require TRS-Care to be the primary payor for a certain period. Once your Medicare Part A becomes your primary coverage, your TRS-Care monthly premium and deductible go down. If you're eligible due to ESRD, please let TRS know by phone or in writing.

# What Steps Do I Need to Take When I Turn 65?

You're eligible for Medicare at age 65 and can enroll three months before the month you turn 65.

- If you're eligible for premium-free
  Medicare Part A (hospitalization), apply at
  <a href="https://www.ssa.gov/benefits/medicare/">https://www.ssa.gov/benefits/medicare/</a>.

  You can also apply at your local Social
  Security office, or call Social Security at
  1-800-772-1213 (TTY: 1-800-325-0778).
- Buy Medicare Part B from the Social Security Administration as soon as you're eligible to enroll. You must buy and maintain Medicare Part B to be eligible for TRS-Care Medicare. The Social Security Administration can confirm the amount of your Part B premium; TRS won't deduct your Part B premium from your TRS pension.
- If you're enrolled in TRS-Care Standard, before you turn age 65, UnitedHealthCare will send you a packet with a form asking for your Medicare Beneficiary Identifier (MBI). This is the number on your Medicare card. TRS must have your MBI to enroll you in TRS-Care Medicare. Please complete and return the form to TRS.
- Separately, TRS will send you a TRS-Care Medicare enrollment kit. Review the materials in the kit. If you're adding dependents, complete and submit the TRS-Care Enrollment Application no later than 31 days from the end of the month you retire or turn 65.

Once TRS confirms that you're eligible for TRS-Care Medicare and verifies your Medicare status, TRS will enroll you in TRS-Care Medicare Advantage® and TRS-Care Medicare Rx.® If TRS does not get your Medicare Beneficiary Identifier (MBI) number, TRS will not be able to enroll you, and you risk losing TRS-Care coverage altogether.

## **Glossary**

## **Age 65 Enrollment Opportunity**

The opportunity for retirees eligible for TRS-Care to enroll in coverage for the first time and add eligible dependents. TRS retirees eligible and covered by TRS-Care when they reach age 65 may also add eligible dependents at this time.

# Any Other Child Who is in a Regular Parent-Child Relationship

A child who is not your grandchild; the child is unmarried; the child's primary residence is your household; you provide at least half of the child's support; neither of the child's natural parents live in your household; you have the legal right to make decisions on the child's medical care; and you have full legal guardianship of the child (TRS requires documentation).

## **Deductible**

The amount of covered medical expenses that you pay each plan year (Jan. 1-Dec. 31) before TRS-Care pays for eligible, nonpreventive covered medical expenses.

### Coinsurance

The percentage of allowed amounts for covered medical expenses you must pay after you meet your TRS-Care deductible. Coinsurance is in addition to your deductible, office visit copays, charges for services not covered, precertification penalties and out-of-network charges, which are your responsibility.

## **Deferring Coverage**

To delay the effective date of TRS-Care coverage. To delay coverage, write your coverage effective date in the space provided on the TRS-Care *Initial Enrollment Application* and submit it to TRS during your Initial Enrollment Period.

### **Initial Enrollment Period**

The first time the retiree has the chance to enroll in TRS-Care (at retirement). **See Table 5. Initial Enrollment Period for TRS-Care on page 19** for time frames.

#### Maximum Out-of-Pocket

The most you must pay for covered medical expenses out of your own pocket in a plan year (Jan. 1-Dec. 31). When you reach your plan's maximum out-of-pocket, or MOOP, the plan pays 100% of eligible expenses for the rest of the plan year. The maximum out-of-pocket includes the deductible, medical copays (if applicable), and medical coinsurance.

#### **Premiums**

The monthly contribution a retiree or surviving spouse makes for TRS-Care coverage for themselves and their eligible dependents.

## **Special Enrollment Event**

A chance to enroll in TRS-Care at a time other than the Initial Enrollment Period. Special enrollment events have specific criteria.

### **TRS-Care Enrollment Form**

May refer to the Initial Enrollment Period application or Special Enrollment application.

## **Program Contacts**

**TRS Health** 

1000 Red River St. Austin, TX 78701-2698

1-888-237-6762

7 a.m. to 6 p.m., M-F

https://www.trs.texas.gov/

**TRS-Care Standard Medical Coverage** 

Administered by BCBSTX

Personal Health Guide: 1-866-355-5999

https://www.bcbstx.com/trscarestandard

Teladoc: 1-855-835-2362

**TRS-Care Standard Prescription Coverage** 

Administered by Express Scripts

Customer Care: 1-855-778-1459

https://express-scripts.com/trscarestandard

## **Legal Notices**

### Disclaimer

TRS-Care may change to provide coverage levels different from the levels described in your plan materials (including this guide), or TRS-Care may discontinue. TRS-Care participant cost may change with approval from the TRS Board of Trustees. If this guide is not consistent with TRS laws and rules, TRS laws and rules supersede this guide. The TRS-Care Benefits Booklet also supersedes information in other health plan materials, including this guide. TRS-Care reserves the right to amend the TRS-Care Benefits Booklet any time. Generally, TRS will post such amendments in the online version of the TRS-Care Benefits Booklet on its website.

## **Discrimination is Against the Law**

The Teacher Retirement System of Texas (TRS) complies with applicable federal civil rights laws and does not discriminate on the basis of race, color, national origin, age, disability, or sex. TRS does not exclude people or treat them differently because of race, color, national origin, age, disability, or sex.

## TRS:

- Provides free aids and services to people with disabilities to communicate effectively with us, such as:
  - Qualified sign language interpreters; and
  - Written information in other formats (large print, audio, accessible electronic formats, other formats).
- Provides free language services to people whose primary language is not English, such as:
  - Qualified interpreters; and
  - Information written in other languages.

If you need these services, call 1-888-237-6762 (TTY: 711).

If you believe TRS failed to provide these services or discriminated in another way based on race, color, national origin, age, disability, or sex, **you can file a grievance** in person, by mail, by fax, or email:

- In person or by mail: Section 1557 Coordinator, 1000 Red River St., Austin, Texas, 78701
- **Fax:** 512-542-6575
- Email: section1557coordinator@trs.texas.gov

You can file a civil rights complaint with the U.S. Department of Health and Human Services online, by mail, or by phone:

- Online: https://ocrportal.hhs.gov/ocr/portal/lobby.jsf. Complaint forms are at http://www.hhs.gov/ocr/office/file/index.html.
- Mail: U.S. Dept. of Health and Human Services, 200 Independence Ave. SW, Room 509F, HHH Building, Washington, D.C. 20201
- **Phone:** 1-800-368-1019, 1-800-537-7697 (TDD)

## **Multi-Language Interpreter Services**

ATTENTION: If you speak English, language assistance services, free of charge, are available to you. Call 1-888-237-6762 (TTY: 711).

ATENCIÓN: si habla español, tiene a su disposición servicios gratuitos de asistencia lingüística. Llame al 1-888-237-6762 (TTY: 711).

CHÚ Ý: Nếu bạn nói Tiếng Việt, có các dịch vụ hỗ trợ ngôn ngữ miễn phí dành cho bạn. Gọi số 1-888-237-6762 (TTY: 711).

注意:如果您使用繁體中文,您可以免費獲得語言援助服務。請致電 1-888-237-6762 (TTY: 711)。

주의: 한국어를 사용하시는 경우, 언어 지원 서비스를 무료로 이용하실 수 있습니다. 1-888-237-6762 (TTY: 711)번으로 전화해 주십시오.

مل حوظة: إذا كن تستت حدث المكرل الغة ف إن خدم التالم ساعد فمل غوي تتنافو والى بالمجان. للمس لبرق م 1-6762-888 في منف الصم والحكم: 711 (.

نجردار: گر آپ اردوبول می می می در کی در مات فی در مات می در کالکوں 237-6762-888-1 (TTY: 711).

PAUNAWA: Kung nagsasalita ka ng Tagalog, maaari kang gumamit ng mga serbisyo ng tulong sa wika nang walang bayad. Tumawag sa 1-888-237-6762 (TTY: 711).

ATTENTION : Si vous parlez français, des services d'aide linguistique vous sont proposés gratuitement. Appelez le 1-888-237-6762 (ATS : 711).

ध्यान दें: यदि आप हिंदी बोलते हैं तो आपके लिए मुफ्त में भाषा सहायता सेवाएं उपलब्ध हैं। 1-888-237-6762 (TTY: 711) पर कॉल करें।

توجه: گربون بان فلرس فیگنگو میکری هندسی لات زبالی به می رورت رطیگان برای شرط راهم می باشد با 6762-237-888-1 (TTY: 711)تم اس کی رید.

ACHTUNG: Wenn Sie Deutsch sprechen, stehen Ihnen kostenlos sprachliche Hilfsdienstleistungen zur Verfügung. Rufnummer: 1-888-237-6762 (TTY: 711).

સુચના: જો તમે ગુજરાતી બોલતા હો, તો નિ:શુલ્ક ભાષા સહ્યય સેવાઓ તમારા માટે ઉપલબ્ધ છે. ફોન કરો 1-888-237-6762 (TTY: 711).

ВНИМАНИЕ: Если вы говорите на русском языке, то вам доступны бесплатные услуги перевода. Звоните 1-888-237-6762 (телетайп: 711).

注意事項:日本語を話される場合、無料の言語支援をご利用いただけます。1-888-237-6762 (TTY:711)まで、お電話にてご連絡ください。

ໂປດຊາບ: ຖ້າວ່າ ທ່ານເວົ້າພາສາ ລາວ, ການບໍລິການຊ່ວຍເຫຼືອດ້ານພາສາ, ໂດຍບໍ່ເສັຽຄ່າ, ແມ່ນມີພ້ອມໃຫ້ທ່ານ. ໂທຣ 1-888-237-6762 (TTY: 711).

# **Teacher Retirement System of Texas Notice of Privacy Practices**

TRS changed its Notice of Privacy Practices (NPP) on Sept. 1, 2020. The revised NPP is at <a href="https://www.trs.texas.gov/TRS%20Documents/notice\_privacy\_practices.pdf">https://www.trs.texas.gov/TRS%20Documents/notice\_privacy\_practices.pdf</a>

The NPP explains how TRS may use and disclose your protected health information, as well as your rights and the obligations of TRS with respect to that information.

TRS revised the NPP to add companies that help TRS operate TRS-Care and TRS-ActiveCare.

## **How TRS May Use and Disclose Your Protected Health Information**

## Certain Uses and Disclosures Do Not Require Your Written Permission.

For any use or disclosure of your protected health information that is described immediately below, TRS and/or Medical Board members, auditors, actuarial consultants, lawyers, health plan administrators or pharmacy benefit managers acting on behalf of TRS, TRS-Care or TRS-ActiveCare may use and disclose your protected health information without your written permission (an authorization).

- For all activities that are included within the definitions of "payment," "treatment" and "health care operations" as set out in 45 C.F.R. Section 164.501, including the following noted below. This notice does not contain all of the activities found within these definitions; refer to 45 C.F.R. Section 164.501 for a complete list. When "TRS" is used below in describing these reasons, the auditors, actuarial consultants, lawyers, health plan administrators and pharmacy benefit managers acting on behalf of TRS, TRS-Care or TRS-ActiveCare are intended to be included.
- For treatment. TRS is not a medical provider and does not directly participate in decisions about what kind of health treatment you should receive. TRS also does not maintain your current medical records. However, TRS may disclose your protected health information for treatment purposes. For example, TRS may disclose your protected health information if your doctor asks that TRS disclose the information to another doctor to help in your treatment.
- For payment. Here are two examples of how TRS might use or disclose your protected health information for payment. TRS may use or disclose your information to prepare a bill for medical services to you or another person or company responsible for paying the bill. The bill may include information that identifies you, the health services you received, and why you received those services. The second example is that TRS could use or disclose your protected health information to collect your premium payments.
- For health care operations. TRS may use or disclose your protected health information to support health plan administration functions. TRS may provide your protected health information to its accountants, attorneys, consultants, and others in order to make sure TRS is complying with the laws that affect it. For example, your protected health information may be given to people looking at the quality of the health care you received. Another example of health care operations is TRS using and sharing this information to manage its business and perform its administrative activities.
- When federal, state or local law, judicial or administrative proceedings, or law enforcement requires a use or disclosure. For example, upon receipt of your request for disability retirement benefits, TRS and members of the Medical Board may use your protected health information to determine if you are entitled to a disability retirement. TRS may disclose your protected health information:
- To a federal or state criminal law enforcement agency that asks for the information for a law enforcement purpose;
- To a law enforcement official for the purpose of alerting law enforcement of your death if TRS has a suspicion that your death may have resulted from criminal conduct;
- To the Texas Attorney General to collect child support or to ensure health care coverage for your child;
- In response to a subpoena if the TRS Executive Director determines that you will have a reasonable opportunity to contest the subpoena;
- To a governmental entity, an employer, or a person acting on behalf of the employer, to the extent that TRS needs to share the information to perform TRS business;
- To the Texas Legislature or agencies of the state or federal government, including, but not limited to health oversight agencies for activities authorized by law, such as audits; investigations; inspections; licensure or disciplinary actions; civil, administrative, or criminal proceedings or actions; or other activities. Oversight agencies seeking this information include government agencies that oversee; (i) the health care system, (ii) government benefit programs, (iii) other government regulatory programs, and (iv) compliance with civil rights laws;
- To a public health authority for the purpose of preventing or controlling disease; and
- If required by other federal, state, or local law.

- For specific government functions. TRS may disclose protected health information of military personnel and veterans in certain situations. TRS may also disclose protected health information to authorized federal officials for conducting national security, such as protecting the President of the United States, or conducting intelligence activities, or to the Texas Legislature or agencies of the state or federal government, including, but not limited to health oversight agencies, for activities authorized by law, such as audits, investigations, inspections, licensure or disciplinary actions, civil, administrative, or criminal proceedings or actions, or other activities. Oversight agencies seeking this information include government agencies that oversee: (i) the health care system, (ii) government benefit programs, (iii) other government regulatory programs, and (iv) compliance with civil rights laws.
- Business associates. TRS has contracts with individuals and companies (business associates) that help TRS in its business of providing health care coverage and in making disability retirement benefit decisions. Some of the functions these companies provide are: performing audits; performing actuarial analysis; adjudication and payment of claims; customer service support; utilization review and management; coordination of benefits; subrogation; pharmacy benefit management; and technological functions. TRS may disclose your protected health information to its business associates so that they can perform the services that TRS has asked them to do. To protect your health information, however, TRS requires that these companies follow the same rules that are set out in this notice and to notify TRS in the event of a breach of your unsecured protected health information.
- Executor or administrator. TRS may disclose your protected health information to the executor or administrator of your estate.
- Health-related benefits. TRS or one of its business associates may contact you to provide appointment reminders. They may also contact you to give you information about treatment alternatives or other health benefits or services that may be of interest to you.
- Legal Proceedings. TRS may disclose your protected health information: (1) in the course of any judicial or administrative proceeding, including, but not limited to, an appeal of denial of coverage or benefits; (2) in response to an order of a court or administrative tribunal (to the extent such disclosure is expressly authorized by law); and (3) because it is necessary to provide evidence of a crime that occurred on our premises.
- Coroners, Medical Examiners, Funeral Directors, and Organ Donation. TRS may disclose protected health information to a coroner or medical examiner for purpose of identifying a deceased person, determining a cause of death, or for the coroner or medical examiner to perform other duties authorized by law. TRS also may disclose, as authorized by law, protected health information to funeral directors so that they may carry out their duties. Further, TRS may disclose protected health information to organizations that handle organ, eye, or tissue donation and transplantation.
- Research. TRS may disclose your protected health information to researchers when an institutional review board or privacy board has: (1) reviewed the research proposal and established
  protocols to ensure the privacy of the information; and (2) approved the research.
- To Prevent a Serious Threat to Health or Safety. Consistent with applicable federal and state laws, TRS may disclose your protected health information if we believe that the disclosure is necessary to prevent or lessen a serious and imminent threat to the health or safety of a person or the public, such as disclosures to prevent disease, help with product recalls, report adverse reactions to medications, or report suspected abuse, neglect or domestic violence.
- Inmates. If you are an inmate of a correctional institution, TRS may disclose your protected health information to the correctional institution or to a law enforcement official for: (1) the institution to provide health care to you; (2) your health and safety and the health and safety of others; or (3) the safety and security of the correctional institution.
- Workers' Compensation. TRS may disclose your protected health information to comply with workers' compensation laws and other similar programs that provide benefits for work-related injuries or illnesses.
- To your personal representative. TRS may provide your protected health information to a person representing or authorized by you, or any person that you tell TRS in writing is acting on your behalf.
- To an entity assisting is disaster relief. TRS may also disclose your protected health information to an entity assisting in a disaster relief effort so that your family can be notified about your condition, status, and location. If you are not present or able to agree to these disclosures of your protected health information, then TRS may, using our professional judgment, determine whether the disclosure is in your best interest. TRS will attempt to gain your personal authorization when possible before making such disclosures.

### Certain Uses and Disclosures Requiring an Opportunity to Agree or to Object.

Under the following circumstances, TRS may use or disclose protected health information, provided that TRS informs you in advance of the use or disclosure and you have an opportunity to agree to or prohibit or restrict the use or disclosure of your protected health information. TRS may inform you orally or in writing of and obtain your oral or written agreement or objection to the use or disclosure of your protected health information. TRS will follow your instructions.

- TRS may disclose to a family member, other relative, or a close personal friend, or any other person you identify, your protected health information that (i) is directly relevant to such person's involvement with your health care or payment related to your health care, or (ii) serves to notify or assist in the notification of your location, general condition, or death.
- TRS may use or disclose your protected health information to a public or private entity authorized by law or by its charter to assist in disaster relief efforts, for the purpose of notifying or assisting in the notification of your location, general condition, or death.

If you are not able to communicate your preference to TRS, for example because you are unconscious, TRS may share your protected health information if TRS believes it is in your best interest to do so.

#### Certain Disclosures that TRS is Required to Make.

The following is a description of disclosures that TRS is required by law to make:

- Disclosures to the Secretary of the U.S. Department of Health and Human Services. TRS is required to disclose your protected health information to the Secretary of the U.S. Department of Health and Human Services when the Secretary is investigating or determining our compliance with the HIPAA Privacy Regulations.
- Disclosures to you. TRS is required to disclose to you most of your protected health information in a "designated record set" when you request access to this information, including information maintained electronically. Generally, a "designated record set" contains medical and billing records, as well as other records that are used to make decisions about your health care benefits. TRS is also required to provide, upon your request, an accounting of the disclosures of your protected health information. In many cases, your protected health information will be in the possession of a plan administrator or pharmacy benefits manager. If you request protected health information, TRS will work with the administrator or pharmacy benefits manager to provide your protected health information to you.

### Certain Uses and Disclosures of Genetic Information that Cannot Be Made.

TRS and Medical Board members, auditors, actuarial consultants, lawyers, health plan administrators or pharmacy benefit managers acting on behalf of TRS, TRS-Care or TRS-ActiveCare are prohibited from using or disclosing genetic information for underwriting purposes.

#### Certain Uses and Disclosures of Protected Health Information that Will Not Be Made.

The following uses and disclosures of protected health information will not be made by TRS and Medical Board members, auditors, actuarial consultants, lawyers, health plan administrators or pharmacy benefit managers acting on behalf of TRS, TRS-Care or TRS-ActiveCare:

- · Uses and disclosures that constitute marketing purposes;
- Uses and disclosures that constitute the sale of your protected health information; and
- Uses and disclosures that constitute fundraising purposes.

### All Other Uses And Disclosures Require Your Prior Written Authorization.

The following uses and disclosures will be made by TRS and Medical Board members, auditors, actuarial consultants, lawyers, health plan administrators or pharmacy benefit managers acting on behalf of TRS, TRS-Care or TRS ActiveCare only with a written permission (an authorization) from you:

- . Most uses and disclosures of psychotherapy notes; and
- For any other use or disclosure of your protected health information that is not described in this notice.

If you provide TRS with such an authorization, you may cancel (revoke) the authorization in writing at any time, and this revocation will be effective for future uses and disclosures of your protected health information. Revoking your written permission will not affect a use or disclosure of your protected health information that TRS and Medical Board members, auditors, actuarial consultants, lawyers, health plan administrators or pharmacy benefit managers acting on behalf of TRS, TRS-Care or TRS-ActiveCare already made, based on your written authorization.

## **Your Rights**

#### The Right to Request Limits on Uses and Disclosures of Your Protected Health Information.

You can ask that TRS limit how it uses and discloses your protected health information. TRS will consider your request but is not required to agree to it. If TRS agrees to your request, TRS will put the agreement in writing and will follow the agreement unless you need emergency treatment, and the information that you asked to be limited is needed for your emergency treatment. You cannot limit the uses and disclosures that TRS is legally required to make. If you are enrolled in TRS-ActiveCare, you may request a restriction by writing to: Blue Cross and Blue Shield of Texas, P.O. Box 805106, Chicago, IL 60680-4112. In your request, state: (1) the information whose disclosure you want to limit, and (2) how you want to limit our use and/or disclosure of the information whose disclosure you want to limit, and (2) how you want to limit our use and/or disclosure of the information. You have the right to request that your protected health information not be disclosed to TRS if you have paid for the service received in full.

#### The Right to Choose How TRS Sends Protected Health Information to You.

You can ask that TRS send information to you at an alternate address (for example, sending information to your work address rather than your home address) or by alternate means (for example, courier service instead of U.S. mail) only if not changing the address or the way TRS communicates with you could put you in physical danger. You must make this request in writing. You must be specific about where and how to contact you. TRS must agree to your request only if:

- You clearly tell TRS that sending the information do your usual address or in the usual way could put you in physical danger; and
- You tell TRS a specific alternative address or specific alternative means of sending protected health information to you. If you ask TRS to contact you via an email address, TRS will not send protected health information by email unless it is possible for the protected health information to be encrypted.

## The Right to See and Get Copies of Your Protected Health Information.

You can look at or get copies of your protected health information that TRS has or that a business associate maintains on TRS' behalf. You must make this request in writing. If your protected health information is not on file at TRS and TRS knows where the information is maintained, TRS will tell you where you can ask to see and get copies of your information. You may not inspect or copy psychotherapy notes or certain other information that may be contained in a designated record set that is in the possession of TRS or a business associate of TRS.

If you request copies of your protected health information, TRS can charge you a fee for each page copied, for the labor involved in compiling and copying the information, and for postage if you request that the copies be mailed to you. Instead of providing the protected health information you request, TRS may provide you with a summary or explanation of the information, but only if you agree in advance to:

- Receive a summary or explanation instead of the detailed protected health information; and
- Pay the cost of preparing the summary or explanation.

The fee for the summary or explanation will be in addition to any copying, labor, and postage fees that TRS may require. If the total fees will exceed \$40, TRS will tell you in advance. You can withdraw or change your request at any time.

TRS may deny your request to inspect and copy your protected health information in certain limited circumstances. If you are denied access to your protected health information, you may request that the denial be reviewed, TRS will choose a licensed health care professional to review your request and the denial. The person performing this review will not be the same one who denied your initial request. Under certain conditions, the denial will not be reviewable. If this event occurs, TRS will inform you in our denial that the decision is not reviewable.

You have the right to get a list of TRS' uses and disclosures of your protected health information. By law, TRS is not required to create a list that includes any uses or disclosures:

- To carry out treatment, payment, or health care operations;
- To you or your personal representative;
- Because you gave your permission;
- For national security or intelligence purposes;
- . To corrections or law enforcement personnel; or
- Made prior to three (3) years before the date of your request, but in no event made before April 14, 2003.

TRS will respond to your request within 60 days of receiving it. TRS can extend this deadline one time by an additional 30 days. If TRS extends its response time, TRS will tell you in writing the reasons for the delay and the date by which TRS will provide the list. The list will include:

- The date of the disclosure or use;
- The person or entity that received the protected health information;
- · A brief description of the information disclosed; and
- Why TRS disclosed or used the information.

If TRS disclosed your protected health information because you gave TRS written permission to disclose the information, instead of telling you why TRS disclosed information, TRS will give you a copy of your written permission. You can get a list of disclosures for free every 12 months. If you request more than one list during a 12-month period, TRS can charge you for preparing the list, including charges for copying, labor, and postage to process and mail each additional list. These fees will be the same as the fees allowed under the Texas Public Information Act. TRS will tell you in advance of the fees it will charge. You can withdraw or change your request at any time.

### The Right to Correct or Update Your Protected Health Information.

If you believe that there is a mistake in your protected health information or that a piece of important health information is missing, you can ask TRS to correct or add the information. You must request the correction or addition in writing.

Your letter must tell TRS what you think is wrong and why you think it is wrong. TRS will respond to your request within 60 days of receiving it. TRS can extend this deadline one time by an additional 30 days. If TRS extends its response time, it must tell you in writing the reasons for the delay and the date by which TRS will respond.

Because of the technology used to store information and laws requiring TRS to retain information in its original text, TRS may not be able to change or delete information, even if it is incorrect. If TRS decides that it should correct or add information, it will add the correct or additional information to your records and note that the new information takes the place of the old information. The old information may remain in your record. TRS will tell you that the information has been added or corrected. TRS will also tell its business associates that need to know about the change to your protected health information.

TRS will deny your request if your request is not in writing or does not have a reason why the information is wrong or incomplete. TRS will also deny your request if the protected health information is:

- · Correct and complete:
- . Not created by TRS; or
- Not part of TRS' records.

TRS will send you the denial in writing. The denial will say why your request was denied and explain your right to send TRS a written statement of why you disagree with TRS' denial. TRS' denial will also tell you how to complain to TRS or the Secretary of the Department of Health and Human Services. If you send TRS a written statement of why you disagree with the denial, TRS can file a written reply to your statement. TRS will give you a copy of any reply. If you file a written statement disagreeing with the denial, TRS must include your request for an amendment, the denial, your written statement of disagreement and any reply when TRS discloses the protected health information that you asked to be changed; or TRS can choose to give out a summary of that information with a disclosure of the protected health information that you asked to be changed. Even if you do not send TRS a written statement explaining why you disagree with the denial, you can ask that your request and TRS' denial be attached to all future disclosures of the protected health information that you wanted changed.

#### The Right to be Notified of a Breach of Unsecured Protected Health Information.

You have the right to be notified and TRS has the duty to notify you of a breach of your unsecured protected health information. A breach means the acquisition, access, use, or disclosure of your unsecured protected health information in a manner not permitted under HIPAA that compromises the security or privacy of your protected health information. If this occurs, you will be provided information about the breach and how you can mitigate any harm as a result of the breach.

### The Right to Get This Notice.

You can get a paper copy of this notice on request.

### The Right to File a Complaint.

If you think TRS violated your privacy rights concerning your protected health information, you can file a written complaint with the TRS Privacy Officer by mailing your complaint to:

TRS Privacy Officer Teacher Retirement System of Texas 1000 Red River Street Austin, TX 78701

#### All complaints must be in writing.

You may also send a written complaint to: Region VI, Office for Civil Rights Secretary of the U.S. Department of Health and Human Services 1301 Young St., Suite 1169 Dallas, TX 75202

FAX to (214) 767-0432 and e-mail at OCRComplaint@hhs.gov

Complaints filed directly with the Secretary must: (1) be in writing; (2) contain the name of the entity against which the complaint is lodged; (3) describe the relevant problems; and (4) be filed within 180 days of the time you became or should have become aware of the problem.

Finally, you may send a written complaint to:

Texas Office of the Attorney General P.O. Box 12548 Austin, TX, 78711-2548

(800) 806-2092

TRS will not penalize or in any other way retaliate against you if you file a complaint.

#### More Information

Please contact the Privacy Officer in writing at the following address if you have any questions about the privacy practices described in this notice or how to file a complaint.

TRS Privacy Officer

Teacher Retirement System of Texas, 1000 Red River St.

Austin, TX 78701

If you want more information about this notice or how to exercise your rights, please contact the TRS Telephone Counseling Center at (800) 223-8778. For the Hearing Impaired: Dial Relay Texas 711.



# **Teacher Retirement System of Texas** 1000 Red River St.

1000 Red River St. Austin, TX 78701-2698 www.trs.texas.gov